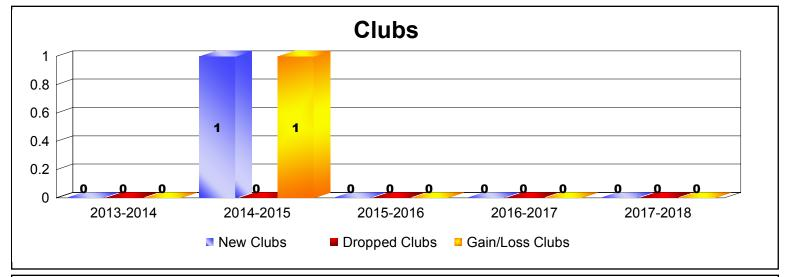
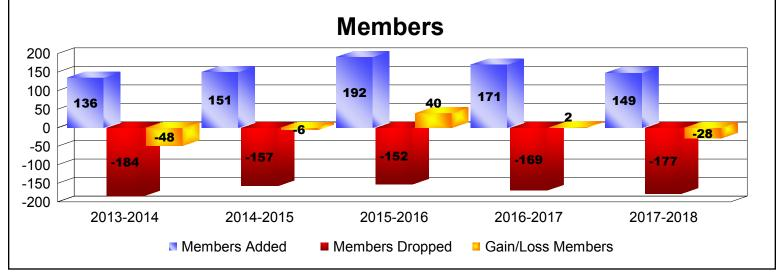
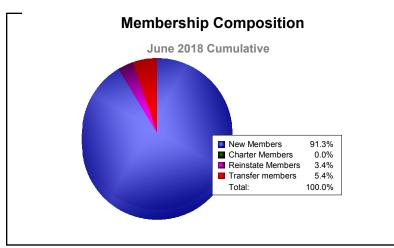
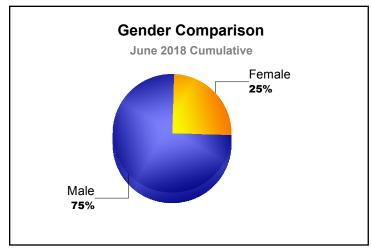
District 27 D2 As of June 2018 Cumulative

Year	New Clubs	Dropped Clubs	Gain/ Loss Clubs	New Members	Charter Members	Reinstate Members	Transfer Members	Total Member Added	Total Members Dropped	Gain/ Loss Members
2013-2014	0	0	0	125	0	5	6	136	-184	-48
2014-2015	1	0	1	106	30	9	6	151	-157	-6
2015-2016	0	0	0	184	0	5	3	192	-152	40
2016-2017	0	0	0	160	0	4	7	171	-169	2
2017-2018	0	0	0	136	0	5	8	149	-177	-28
Average	0	0	0	142	6	6	6	160	-168	-8









MBR0065 Page 1 of 1 8/27/2018 9:21:27AM